Scalable Data Processing for Prediction, Batch Computation and Analysis and Response Times using Google BigQuery

Gitanjali Sinha¹, Dr. Asha Ambhaikar²

¹Ph.D Scholar, Department of Computer Science, kalinga university Raipur, (Chhattisgarh), INDIA

(Email id:.sinha.gitu@gmail.com)

²Professor& HOD(CSE) & Dean Student Welfare, Department of Computer Science, kalinga university, Raipur, (Chhattisgarh), INDIA

(Email id:dr.asha.ambhaikar@gmail.com)

Abstract:

Computing a complex dataset analysis is tedious task because distributed resource management is difficult task. Google disperses the registering utilized by BigQuery across process assets powerfully which implies that we don't need to oversee figure asset, for example, bunches, register motor, stockpiling structure. Fighting commitments customarily require custom estimating (and esteeming) of unequivocal procedure gatherings, and this can change after some time which can be trying. Since Google logically assigns resources, costs are dynamic too. Google offers both a compensation all the more just as costs emerge elective where you pay for the data brought into BigQuery and subsequently per question costs. Since BigQuery is a totally managed organization, the backend game plan and tuning is managed by Google. This is much more direct than battling plans that anticipate that you should pick a number and sort of gatherings to make and to administer after some time. **BigQuery consequently recreates information** between zones to empower high accessibility. It additionally naturally load adjusts to give ideal execution and to limit the effect of any equipment disappointments. So getting benefits of BigQuery we did complex data analysis in huge amount of data set within a friction of second. Our result is showing the capability of our research work in the field of scalable data processing.

keyword: BigQuery, ETL(Extraction, Transformation, load), Batch Processing, distributed processing etc.

Introduction :

Google Cloud comprises of a lot of physical resources, for example, PCs and hard plate drives, and virtual assets, for example, virtual machines (VMs), that are contained in Google's server farms the world over. Every server farm area is in a locale. Locales are accessible in Asia, Australia, Europe, North America, and South America. Every locale is an assortment of zones, which are detached from one another inside the area[1]. Each zone is recognized by a name that joins a letter identifier with the name of the area.

Google's BigQuery is completely oversaw, petabyte scale, minimal effort examination information distribution center. BigQuery is NoOps-there is no foundation to oversee and you needn't bother with a database manager-so you can concentrate on breaking down information to discover significant bits of knowledge, utilize recognizable SQL, and exploit our pay-more only as costs arise model. exceptionally Serverless, adaptable, and financially savvy multi-cloud information distribution center intended for business readiness[2]. Some of the main features include-

- Analysing petabytes of information utilizing ANSI SQL at bursting quick speeds, with zero operational overhead.
- Run investigation at scale with 27%–35% lower three-year TCO than cloud information distribution center other options.

- Democratize bits of knowledge with a trusted, and safer stage that scales with your necessities.
- Increase bits of knowledge from information across mists with an adaptable, multi-cloud examination arrangement.

BigQuery Architecture

BigQuery is based on head of Dremel innovation which has been underway inside in Google since 2006. Dremel is Google's intelligent impromptu inquiry framework for examination of read-just settled information. Unique Dremel papers were distributed in 2010 and at the hour of distribution Google was running numerous cases of Dremel going from tens to thousands of hubs [3].

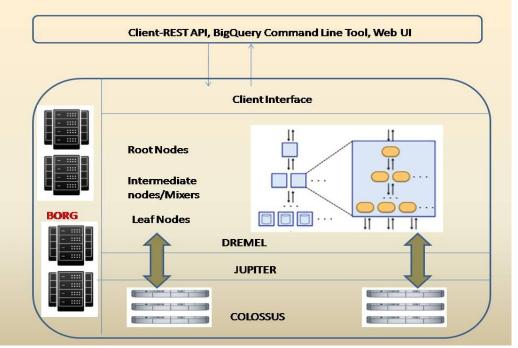


Figure 1 High level BigQuery Architecture Based on Dremel Technology.

844

BigQuery and Dremel share the equivalent basic design. By fusing columnar capacity and tree design of Dremel, BigQuery offers uncommon execution. Be that as it may, BigQuery is considerably more than Dremel. Dremel is only an execution motor for the BigQuery. Indeed, administration **BigQuery** use Google's imaginative advancements like Borg, Colossus, Capacitor, and Jupiter. As showed underneath, a BigQuery customer (regularly BigQuery Web UI or bg order line device or REST APIs) cooperate with Dremel motor by means of a customer interface. Borg - Google's huge scope group the board framework - allots the register limit with respect to the Dremel occupations. Dremel occupations read information from Google's Colossus document frameworks utilizing Jupiter arrange, perform different SQL activities and return results to the customer. Dremel actualizes a staggered serving tree to execute questions which are shrouded in more detail in following areas.

Comparison Between BiqQuery and MapReduce

BigQuery and MapReduce are in a general sense various advances and every has diverse use belongings. The accompanying board thinks about the two advances and and finding aout suitable place to apply.

Terms	MapReduce	BigQuery			
What's going on here?	Programming model for handling enormous datasets	Inquiry administration for enormous datasets			
Normal use cases	what's more, investigating Clump preparing of enormous dataset for tedious information transformation or total	Specially appointed and experimentation intuitive question of enormous dataset for fast examination			
OLAP/BI use case	No	Yes			
Data Mining use case	Yes	Partially			
Fast Response Time	Yes	No			
Easy to use for non- programmers	NO	Yes			
Programming complex data processing logic	Yes	No			
Processing unstructured data	Yes	Partially			
Handling large results	Yes	No			

 Table 1 Comparison Between BiqQuery and MapReduce

Updating existing data	Yes	No
------------------------	-----	----

literature Survey :

Non-social database registering in Clouds is a new model for up and coming age investigation empowering unstructured improvement, information association. sharing, and investigation of huge volumes quickly developing assortment types of information utilizing Cloud processing innovations as a back end huge scale administration arranged computational framework office. Advances in data innovation and its broad development in various territories of business, building, clinical and logical examines are bringing about data and information blast. There are numerous strategies to deal with non-social database on cloud. This theory center around taking care of non-social database utilizing planning advance. This paper utilizes Google cloud administrations like huge inquiry [4]. Projected planning calculation was useful on intuitive and cluster question utilizing reserved information and without utilizing stored information. Proposed calculation lessens pausing time and along these lines improves the question execution time."

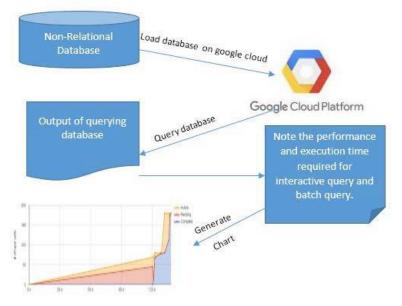


Figure 2 Proposed Architecture of Non - Sql Database analysis

More effect on immense database as stand out from little database [5]. Proposed research work perform marvelously in each situation imagine. The Proposed framework that can't execute proportionate solicitation in explicit conditions where step 2 information is relied on step 1 outcome. Here it is hard to start the equivalent step 2 where holding on for step 1.

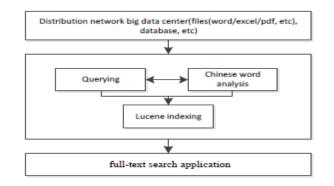
So as to improve the accuracy and review of watchwords dynamic solicitation in social database, an amazing watchword demand figuring in social database subject to coalition attributes information drawing out and systematic recovery is planned, request composing PC programs is organized. To improve the request benefit, decay the time transparency of diagram investigate in demand procedure, the technique for way record is use to set up the catchphrases active solicitation replica of opposite interest on or after the watchword place and ahead solicitation from possible root community point, and concentrate the linked attributes of the watchwords in the social data[6].

Through the systematic recovery, the terms, focuses. Standard Linux improvement instruments utilized for demand are programming improvement and structure. The reenactment results show that the proposed philosophy can improve the precision and review of the dynamic catchphrase demand in the social database, and the arranging show of is better and the nonstop execution and exactness of the database question are refreshed [7].

This paper mulls over the watchword dynamic inquiry technique for in social database. Considering the colossal data examination strategy, an incredible catchphrase question computation in social database considering alliance traits data taking out and semantic recuperation is arranged, and the request writing computer programs is arranged. Standard Linux movement instruments are utilized for question programming progress and structure[8].

Huge information is one of the most up to date and greatest innovative changes in the IT business. Information search, information affiliation and examination are the fundamental needs by large information utilities. There are a wide range of scholarly information in appropriation arrange which was not used along with investigated. Complete inquiry can join directly words and return group informational collection as indicated by the quest which gives the comfort to information the executives and choice help [9].

In this paper, a fulltext recovery framework dependent on Lucene design incorporated with Hadoop engineering for conveyance organize huge information focus is built up which could give scholarly and full-text inquiry over all dispersion organize the executives frameworks for example, Distribution executives system(DMS), the Intelligent framework for incorporated network activity (OS2), Customer administration framework and so on.



847

Figure 3 Full text search article

The proposed application could help framework administrators to attach the data recovery and give the accommodation and effectiveness of investigation information by the large information innovation. Enormous information for the appropriation arrange gives both openings and difficulties. There is a colossal measure of abstract information in dispersion organize which has not been completely used and dissected [10]. The advantages of large information innovations could be bringing information see, changing reasoning strategies and apparatuses, expand the solicitation scene, giving better organization to the overall population by improving the value. Lucene et. al. has speedier speed and improved execution, It gets pace consolidate technique away. In Lucene structure, a couple of little records are developed, and by then the little records are joined into a gigantic document tree subsequent to everything looks at. Thus, it can work the full flash recuperation exclusive of spoiling the execution.

In this research paper, in light of Lucene, a complete recovery arrangement of conveyance framework enormous server farm is set up which could give abstract and full-text question over all the conveyance arrange the board frameworks. The full-text recovery framework could help framework administrators to secure the data recovery and give the accommodation of the enormous information innovation, for example, information demonstrating, examination and representation [11].

Methodology :

Step - 1 Uploading dataset to Google Cloud Engine

You can stack information in any arrangement for example JSON or may be CSV file. Precisely when you load information from Cloud Storage into a BigQuery table, the dataset that contains the table must be in the equivalent typical or multi-territorial zone as the Cloud Storage holder.

1. Use web UI BigQuery.

2. Cost on a dataset, click the down stun picture , and click create new table. The framework for stacking data is like the method for making an empty table.

3. On the Create Table page, in the Source Data piece: For File arrangement, select Commaisolated qualities (CSV). Note that you can bar distinctive URIs.

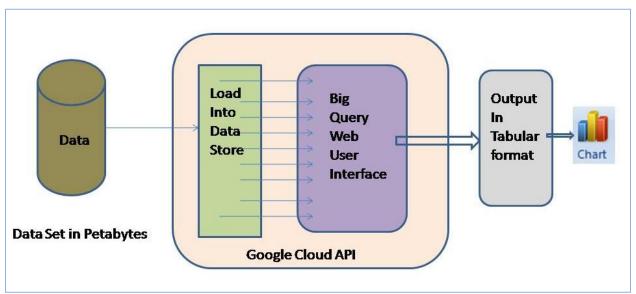


Figure 4 Methodology of Research work

4. In this Schema, go into the structure explanation. Using CSV records, we can check the recognize decision to connect with advancement auto-affirmation.

Stage 2: Querying the Cloud database

1. Utilizing Bigquery WEB,find in fig. 5 on the left side Question key, Click on it and make the

solicitation in the new zone and snap on Run Query.

2. Utilizing the bq Command-Line Tool. This domain contain general data on utilizing the bq demand line contraption.

4. Authorized in google account.

\equiv Google Cloud Platform :	login Q Search products and resources		52 (P) 🐥 🗄 💼
SANDBOX Set up billing to upgrade to th	e full BigQuery experience. Learn more		DISMISS UPGRADE
BigQuery (1) FEATURES & II	NFO 📑 SHORTCUT		
Query history	Query editor	+ COMPOSE NEW QUERY	HIDE EDITOR
Saved queries	1		
Job history			
Transfers			
Scheduled queries			
Reservations			
BI Engine			
Resources + ADD DATA -			
► effortless-pod-282516	Run ▼ ▲ Save query Save view ③ Schedule query ▼ ♣ More ▼		•
→ accuweather-com	Query history C REFRESH		
bigquery-public-data	Personal history Project history		^
	Sort by Date Filter queries		0
	8/2/20		~

849

Figure 5 BigQuery Web User interface

Stage 3: Observe the time required to execute

For intuitive inquiry and group question "As appeared in Fig. 5, you can set the question execution boundaries like Interactive or bunch inquiry and you can likewise set that whether you need to utilize reserved information or you don't need to utilize stored information. Select the boundaries run the test information.

Stage 4: Generate graph

Produce the diagram in regards to which open information test took how much seconds to run the question. Likewise plot the diagram for intuitive and group question both. You can likewise recognize it by utilizing stored result and utilizing non stored result.

Stage 5: Performance examination

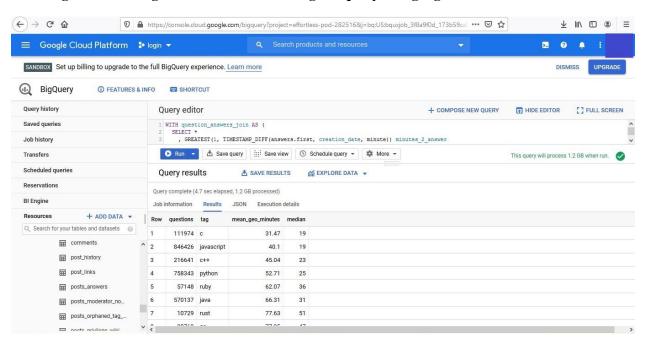
Run the inquiry for all example projects and note the results and contrast it and past outcome. Draw the end and plot the outline."

Result :

In this section we are finding a language which has the best community,based on the response time. For that we are having google public repository bigquery-publicdata.stackoverflow.

E Google Cloud Platform 👂 🛛	ogin 🔻	Q Sear				2. 0	. E
SANDBOX Set up billing to upgrade to the	full BigQuery experience	. Learn more				DISI	
BigQuery 10 FEATURES & INF	50 SHORTCUT						
uery history	Query editor				+ COMPOSE NEW QUERY		[] FULL SCREE
aved queries	1 WITH question_answ	ers_join AS (
bb history	2 SELECT * 3 , GREATEST(1, 1	IIMESTAMP DIFF(answe	rs.first, creation date	, minute)) minutes :	2 answer		
ansfers	4 FROM (5 SELECT creations 6 (SELECT AS		date) first, COUNT(*)	_			
cheduled queries	7 FROM 'big	query-public-data.st	ackoverflow.posts_answe				
eservations	9) answers	<pre>i=parent_id</pre>					
Engine			erflow.posts_questions` ate) > 2015	a			
esources + ADD DATA -	13) 14)						
Search for your tables and datasets	15 SELECT COUNT(*) que						
comments))), 2) mean_geo_minute 100) [SAFE_OFFSET(50)]				
_	18 FROM question_answ		s) tag 'rust', 'java', 'scala'	Invited Local Lana			
post_history	20 AND answers.c > 0	ascript, python,	rust, Java, Stala	, 'ruby', 'go', 'rea	act, 'C', 'C'+')		
post_links	21 GROUP BY tag 22 ORDER BY mean geo 1	minutae					
posts_answers	and a sublic br mean_geo_						
posts_moderator_no							
_	🕞 Run 👻 🃩 Sav	e query	 Schedule query • 	🗱 More 👻		This query will process	1.2 GB when run.

Figure 6 Fetching BigQuery in web UI



Above figure is showing that how we are fetching the query into google cloud datastore.

Figure 7 getting result from above fetched query

After clicking the command run the desired output will come in result section refer the above figure.

IT in Industry, Vol. 9, No.2, 2021

÷) → C' @	🛛 🔒 https://console.cloud.google.co	om/bigquery?project=effortless-pod-2825168	zj=bq:US:bquxjob_3f8a9fi	Dd_ (80%) ••• 🖾	슙	⊻ III/	•
≡ Google Cloud Platform 🔹	login 🔻	Q Search products and resources		-		5. 0	• E
SANDBOX Set up billing to upgrade to th	e full BigQuery experience. Learn more					DISMIS	SS UPGRAD
BigQuery ① FEATURES & II	NFO 🖪 SHORTCUT						
Query history	Query editor			+ сомра	SE NEW QUERY	DEEDITOR	C FULL SCRE
Saved queries	1 WITH question_answers_join AS (
Job history	<pre>2 SELECT * 3 , GREATEST(1, TIMESTAMP_DIFF(and </pre>	swers.first, creation_date, minute)) minutes_2_	answer				
Transfers	🕞 Run 💌 🏦 Save query 🔠 Save view	v 🕓 Schedule query + 🎄 More +			This que	ry will process 1.2	GB when run.
Scheduled queries	Query results	S 🖾 EXPLORE DATA 👻					
leservations							
II Engine	Query complete (4.7 sec elapsed, 1.2 GB processed) Job information Results JSON Execution d	ataile					
Resources + ADD DATA +							
Q, Search for your tables and datasets 🛛 🛞	① For help debugging or optimizing your query, check	our documentation. Learn more					
r effortless-pod-282516	Elapsed time	Slot time consumed 🛞	Bytes shuffled		Bytes spilled to disk 💮		
≁ bq_dataset	4.7 sec	4 min 32.966 sec	2.34 GB		0 B 📵		
posts_answers							
accuveather-com			Worker timing 🔘				
bigquery-public-data	Stages	Wait	Read	Compute	Write		Roy
iii austin_311	S00: Input V Avg:	404 ms	68 ms	291 ms	1 23 ma	Input:	29,468,3
austin_bikeshare	Max					Output:	29,468,3
austin_crime		618 ma	478 ma	421 ms	73 ma		
austin_incidents	S01: Input 🗸 Avg:	360 ms	102 ms	204 ms	21 ma	Input:	9,295,3
austin_waste	Max	412 ms	306 ms	531 ms	= 82 ms	Output:	9,236,2
▶ 🔝 baseball			auo ma	531 ms	82 ma		
hiteoin blockchain	S02: Join+ V Avg:	1 ms	0.ms	656 me	116 ms	Input:	38,704,6

Figure 8 Performance of BigQuery WebUI one

Google Cloud Platform	🕽 login 👻		Q Se	arch products and reso	ources	-		. 0 .	1 (E
	the full BigQuery experience. Learn	more						DISMISS	UPGRAD
									and the second s
BigQuery ① FEATURES	& INFO SHORTCUT								
uery history	Query editor					+ COMPOSE	NEW QUERY	DITOR [FULL SCREE
aved queries	1 WITH question_answers_j 2 SELECT *	oin AS (
ob history		TAMP_DIFF(answe	rs.first, creation	date, minute)) minut	es_2_answer				
ansfers	🕞 Run 🝷 🗄 Save query	III Save view	() Schedule query *	🇱 More 👻			This query wi	I process 1.2 GI	8 when run.
heduled queries	Query results	SAVE RESULTS	C EXPLORE DATA	*					
servations						19518895			
Engine	S01: Input 🗸	Avg:		360 ms	102 ms	204 ms	21 ms	Input:	9,295,3
sources + ADD DATA +		Max:						Output:	9,236,2
Search for your tables and datasets 🛛 🛞				412 ms	306 ma	531 ms	82 ms		
effortless-pod-282516 I	▲ S02: Join+ ∨	Avg:		1 ms	0 ms	656 ms	116 ms	Input:	38,704,6
≁ ∷ bq_dataset	1	Max:	-	6 ms	0 ma	809 ms	1259 ms	Output:	9,236,2
posts_answers		Avg:		onia	oms	809 ma	1239 1118	Input:	9,236,2
accuveather-com	🥝 S03: Aggregate+ 🗸	Aug.		1 ms	0 ms	1420 ms	4 ms	input.	5,200,2
bigquery-public-data I		Max:		2 ms	0 ms	1686 ms	6 ms	Output:	1
austin_311	S04: Aggregate+ 🗸	Avg:					-	Input:	5 1
iii austin_bikeshare				1 ms	0 ms	72 ms	4 ms		
▶ 🔃 austin_crime		Max	-	1 ms	0 ms	88 ms	4 ms	Output:	
austin_incidents	🥝 S05: Output 🗸	Avg:	-	7 ms	0 ms	5 ms	44 ms	Input:	
				/ 1110	0 ms	Jins	44 ms		
austin_waste		Max:						Output:	

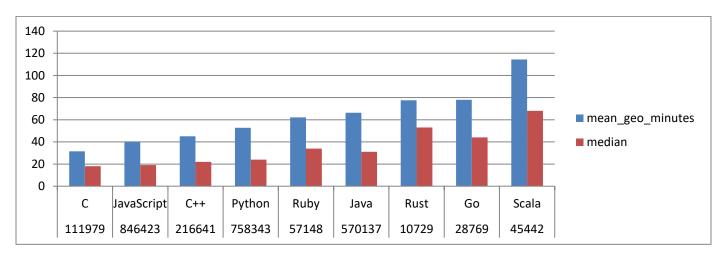
Figure 8 Performance of BigQuery WebUI two

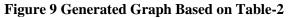
For internal computation of big query how its performing huge amount of data into multiple parallel operations and will fetch all desired output within a friction of seconds.

Row	questions	tag	mean_geo_minutes	median
1	111979	C	31.42	18
2	846423	JavaScript	40.12	19
3	216641	C++	45.03	22
4	758343	Python	52.75	24
5	57148	Ruby	62.12	34
6	570137	Java	66.35	31
7	10729	Rust	77.64	53
8	28769	Go	77.97	44
9	45443	Scala	114.42	68

Table 2 Query Result

Above table is sowing the output of query in to tabular format and below a generated graph based on above table.





Conclusion :

We have seen by analyze that affecting of request is decreased in each condition, impact will be less on the database where there is even more then 5 stage execution done inside. It have additional consequence on colossal record as stand out from little database. For finishing the inquiry - " discover a language which has the best network, in light of the reaction time", BigQuery took 4.1 seconds and 1.2 GB information has been examined . After this we can do versatile programming utilizing BigQuery for getting quicker reaction time as contrast with hadoop.

References

[1]. https://www.sisense.com/blog/thebenefits-of-combining-google-bigquery-andbi/

[2]. Tenzing A SQL Implementation On The MapReduce Framework

http://research.google.com/pubs/pub37200.ht ml

[3]. Dremel: Interactive Analysis of Web-Scale Datasets http://research.google.com/pubs/pub36632.ht

ml

[4]. Bansari Kotecha, Hetal Joshiyara," Handling Non-Relational Databases on Big Query with Scheduling Approach and Performance Analysis", PG Scholar Computer Science Department,L D College of Engineering, Ahmedabad, India bansari1002@gmail.com,978-1-5386-5257-

2/18/\$31.00 ©2018 IEEE

[5]. Nikhil B, Riddhikesh B, Balu P, Mukesh T —A Survey On Scheduling In Hadoop For Bigdata Processing∥ Multidisciplinary Journal of Research in Engineering and Technology, Volume 2, Issue 3, pp. 497-501,2015, ISSN: 2348 – 6953.

[6]. Yandong Yu, Yuge Yao, "Application of Keyword Dynamic Query Software in Relational Database based on Big Data", Institute of Software, Key Laboratory of Internet of Things at School Level, Jining Normal University Ulanqab, 012000, Inner Mongolia, China, Authorized licensed use limited to: Carleton University. Downloaded on August 11,2020 at 07:05:24 UTC from IEEE Xplore

[7]. S. Yang, Z.G. Chen and N. Xiao, Implementation of directory index for pmfs. Journal of Computer Applications, vol. 37(5), pp. 1241- 1245, 2017.

[8]. E. Dede, M. Govindaraju, D. Gunter, et al., Performance evaluation of a mongodb and hadoop platform for scientific data analysis[C]//Proceedings of the 4th Acm Workshop on Scientific Cloud Computing. New York:Acm, pp. 13-20, 2013.

[9]. Zheng Youzhuo, Fu Yu, Zhang Ruifeng, Hao Shuqing, Wen Yi, "Research on Lucene Based Full-Text Query Search Service for Smart Distribution

System", Electric Power Research Institute, Guizhou Power Grid Co. Ltd, Guiyang, China, 2020 3rd International Conference on Artificial Intelligence and Big Data, 978-1-7281-9741-8/20/\$31.00 ©2020 IEEE Authorized licensed use limited to: Macquarie

[10]. S. Lakhara and N. Mishra, "Desktop full-text searching based on Lucene: A review," 2017 IEEE International Conference on Power, Control, Signals and Instrumentation Engineering (ICPCSI), Chennai, 2017, pp. 2434-2438.

[11]. J. Cao, J. Lin, S. Wu, M. Guan, Q. Dai and W. Feng, "Lucene and deep learning based commodity information analysis system," 2016 IEEE International Conference on Consumer Electronics-China (ICCE-China), Guangzhou, 2016, pp. 1-4.

[12]. D. Sloo, N. U. Webb, E. J. Fisher, Y. Matsuoka, A. Fadell, and

M. Rogers, "Smart-home control system providing hvac system dependent

responses to hazard detection events," Feb. 27 2018, uS Patent

9,905,122.

[13]. S. Amin and R. Obermaisser, "Timetriggered scheduling of query executions for active diagnosis in distributed real-time systems," in 2017 22nd IEEE International Conference on Emerging Technologies and Factory Automation (ETFA). IEEE, 2017, pp. 1–9.

[14]. Raj ED, L.D DB —A Two Pass Scheduling Policy based Resource allocation for MapReducel International Conference on Information and Communication Technologies (ICICT 2014) Procedia Computer Science, Vol-46 ,pp. 627 – 634,2015, ISSN:1877 -0509